

Market Review for January 2022

2nd February 2022

TOPIX ended down on the previous month-end. The Japanese equity market declined along with the US equity market due to growing expectations of higher US interest rates. Concerns over the increase in domestic cases of COVID and geopolitical risks over Ukraine also weighed on the market.

Table 1. Market Performance

2022	As of the end of Jan 2022	January 2022	Year to Date
TOPIX	1,895.93	-4.84%*	-4.84%*
Nikkei 225	27,001.98	-6.22%	-6.22%
USD/JPY**	115.23	115.16 (31 Dec)	115.16 (end of 2021)

10.0%

5.0%

0.0%

-5.0%

Figure 1. TOPIX and USD/JPY

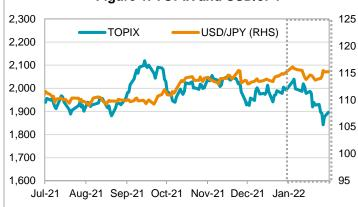
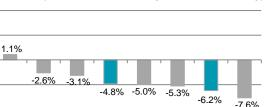


Figure 2. Global Equity Market Monthly Performance
(as of the end of January 2022, local currency)



-10.0% Like Series Light of the last of th

*The figures are calculated based on the closing price as of 30th December 2021

Table 2. Top 5 performing sectors in January 2022

Sector	Return
Mining	13.67%
Insurance	9.17%
Nonferrous Metals	7.34%
Banks	7.01%
Pulp & Paper	3.89%

Table 3. Bottom 5 performing sectors in January 2022

Sector	Return
Electric Appliance	-13.62%
Services	-11.95%
Precision Instruments	-11.86%
Metal Products	-8.12%
Machinery	-7.26%

Table 4. Top 5 performing stocks* in January 2022

Name	Return
Sumitomo Metal Mining (5713 JP)	20.64%
Mitsubishi Heavy Industries (7011 JP)	16.55%
Inpex (1605 JP)	15.27%
T&D Holdings (8795 JP)	14.67%
Shinsei Bank (8303 JP)	13.51%

Table 5. Bottom 5 performing stocks* in January 2022

Sector	Return
Nihon M&A Center (2127 JP)	-36.65%
GMO Payment Gateway (3769 JP)	-31.36%
CyberAgent (4751 JP)	-30.77%
Sysmex (6869 JP)	-30.35%
Benefit One (2412 JP)	-29.79%

^{*}MTD: -4.83%, YTD: -4.83% in total return index, **Reuters London 4pm

^{*}Stocks with a market cap of over JPY 500 billion



Figure 3. Value-Growth Spread

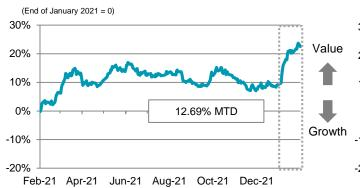


Figure 4. Large-Small Cap Spread



The spread between the Russell/Nomura Large Cap Index and the Small Cap Index (Positive figure means Large Cap dominant)

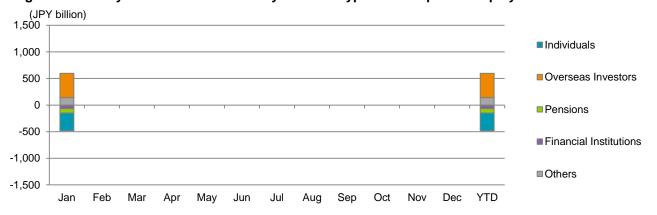
The spread between the Russell/Nomura Value Index and the Growth Index (Positive figure means value dominant)

Figure 5. MSCI Japan Factor Indexes Spread against MSCI Japan



Data: Bloomberg, Nomura Securities, SuMi TRUST (as at the end of January 2022)

Figure 6. Monthly Investment Activities by Investor Type in the Japanese Equity Market



Data: Bloomberg, SuMi TRUST (as of 21st January 2022)

Disclaimer

Disclaimer
This marketing communication is issued by Sumitomo Mitsui Trust International Limited ("SMTI"). SMTI is authorised and regulated by the United Kingdom's Financial Conduct Authority (the "FCA"), whose address is Financial Conduct Authority, 12 Endeavour Square, London, E20 1JN, United Kingdom. This marketing communication has been made available to you only because SMTI has classified you as a professional client in accordance with the FCA's rules. If you have received this marketing communication from a source other than SMTI, you should contact SMTI before using it or relying on it. You must not sent his marketing communication to any other person without first having received written approval from SMTI. The information contained in this marketing communication (the "Material") is being made available for information purposes only and is designed to provide information to the investment services which SMTI transported to clients. Nothing in the Material amounts for exhall the construction of the rest value of for the SMTI to provide any which SMTI may offer to clients. Nothing in the Material amounts to or should be construed as an actual offer by SMTI to provide any investment services to any person. If SMTI agrees to provide any investment services to any person, those services will be the subject of a separate written agreement between SMTI and that person. Furthermore, the Material has not been prepared with any consideration of the individual circumstances of any person to whom it is communicated. Accordingly, it is not intended to, and does not, constitute a personnel recommendation in relation to the purchase or sale of, or exercise of any rights in relation to, any financial instruments or advice in relation to any investment policy or strategy to be followed. The Material also does not contain the results of any investment research carried out by SMTI and is not intended to amount to a financial promotion of any particular financial instrument which may be referred to in it. While SMTI uses all reasonable endeavours to ensure the Material is accurate, it has not been prepared with a view to any person relying on it. Accordingly, SMTI accepts no responsibility for any loss caused to any recipient of this document as a result of any error, inaccuracy or incompleteness in the Material, nor for any error in the transmission or receipt of

All enquiries regarding this report should be made to:

Akimichi Oi

Head of Investment Management Department

Sumitomo Mitsui Trust International Limited 155 Bishopsgate, London EC2M 3XU, UK Direct: +44 20 7562 8412

imd@smtil.com



Disclaimer - UK

This marketing communication is issued by Sumitomo Mitsui Trust International Limited ("SMTI"). SMTI is authorised and regulated by the United Kingdom's Financial Conduct Authority (the "FCA"), whose address is 12 Endeavour Square, London, E20 1JN, United Kingdom.

This marketing communication has been made available to you only because SMTI has classified you as a professional client in accordance with the FCA's rules. If you have received this marketing communication from a source other than SMTI, you should contact SMTI before using it or relying on it. You must not send this marketing communication to any other person without first having received written approval from SMTI.

The information contained in this marketing communication (the "Material") is being made available for information purposes only and is designed to provide information on the investment services which SMTI may offer to clients.

Nothing in the Material amounts to or should be construed as an actual offer by

SMTI to provide any investment services to any person. If SMTI agrees to provide any investment services to any person, those services will be the subject of a separate written agreement between SMTI and that person. Furthermore,

the Material has not been prepared with any consideration of the individual circumstances of any person to whom it is communicated.

Accordingly, it is not intended to, and does not, constitute a personnel recommendation in relation to the purchase or sale of, or exercise of any rights in relation to, any financial instruments or advice in relation to any investment policy or strategy to be followed. The Material also does not contain the results of any investment research carried out by SMTI and is not intended to amount to a financial promotion of any particular financial instrument which may be referred to in it.

While SMTI uses all reasonable endeavours to ensure the Material is accurate, it has not been prepared with a view to any person relying on it. Accordingly, SMTI accepts no responsibility for any loss caused to any recipient of this document as a result of any error, inaccuracy or incompleteness in the Material, nor for any error in the transmission or receipt of this communication.

Any enquiries regarding the products should be made to:

Hirofumi Hayashi

Head of Investment Management Department

Sumitomo Mitsui Trust International Limited

155 Bishopsgate, London EC2M 3XU, United Kingdom

Direct: +44 (0)20 7562 8405

Email: imd@smtil.com

Sumitomo Mitsui Trust International Limited is authorised and regulated by the

Financial Conduct Authority

© Sumitomo Mitsui Trust International Limited 2025